1 Gang Zigbee Switch (without Neutral wire)



Description

This Zigbee wireless switch is designed for integration to Zigbee lighting control system. Switch comes with amber LED indicator, with provision for engraving signage/icon on faceplate.

Specifications

Electrical:

Switch

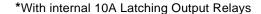
- o Rated Voltage: 220VAC ±20%, 50Hz
- Rated Output Load*:
 >5W ≤400W per circuit (Incandescent lamp)
 >5W ≤160W per circuit (LED lamp)
- Without Neutral wire connection

LED Indicator

- Amber LED on when switch is activated
- Amber LED blinking in pairing mode

Mechanical:

- o Recommended wire size: 0.5mm²-1.5mm²
- o Overall dimension: 88mm x 86mm x 35mm (HxWxD)
- Standard 86 wall box
- Operating temperature: -10 °C to 50 °C






Front view



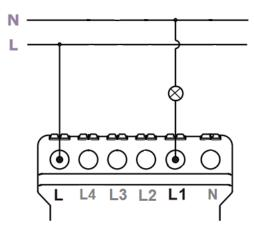
Back view

Switch button & LED indicator for pairing:

When pairing, blinking Amber LEDs (behind faceplate)



Switch Connection:





LED location & arrangement

(with faceplate removed, top-left corner switch button)







LEDs off

Amber LEDs (4) on

Amber LEDs (4) blinking when pairing

Technical Information:

- Zigbee 3.0 (2.4 GHz)
- Switch is an end-device (no router function)
- Operation range: 10-30m (indoors, depending on physical obstructions and interferences)
- Operating range can be extended with additional routers/repeaters (Mesh network topology)
- Easily pair with Zigbee Coordinator such as Tuya Smart Gateway
- o Pairing long press switch button (>10 sec), top-left amber LED blinking, off when paired successfully
- o Blinking LED will turn off if not paired in about 3min.
- o Reset pairing long press switch button (>10 sec.), mobile App shows device as "off-line"
- o Momentary power failure, when power is restored, output may remain at "ON" state
- Switch can be operated using its physical button switch, mobile APP (e.g., Smart Life App) or third-party voice-control devices e.g., Google Home/Nest

Example: Faceplate engraved with icon



Amber LED when ON

Ordering information

Colour	Part No.
Silver	RCE-ZBA1-4SV
Champagne	RCE-ZBA1-4CP
Grey	RCE-ZBA1-4GR
Black	RCE-ZBA1-4BL

The information given in this document may be amended. You are also reminded that all products must be installed by a qualified professional.

